

Consejería de Agricultura, Pesca, Agua y Desarrollo Rural

Secretaría General de Agricultura, Ganadería y Alimentación

The agrarian and fisheries sector in Andalusia

November 2023



Region of Andalusia

27 EU Member States since Jaunary 1, 2021

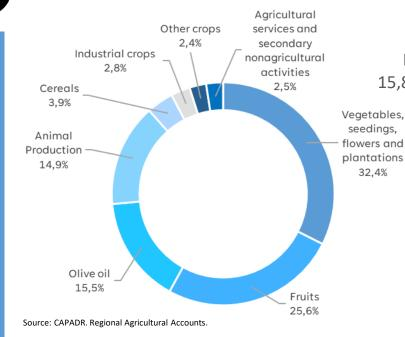


Member State: Spain.

Area: 87,597 km² (17% of the Spanish area, 2% of the EU area).

Population: 8,494,155 people (17.9% of the Spanish population and 1.9% of the EU total population).

PAS and population working in the agricultural sector





Production of the Agricultural Sector (PAS)

Production of the Agricultural Sector in Andalusia was 15,885 millions euros in 2022. This represented 25.1% of the PAS of Spain and 3.0% of the EU27.



Population working in agricultural sector

In Andalusia: 7.4%.

In Spain: 3.8%.

In EU27: 3.7%

Source: Eurostat.

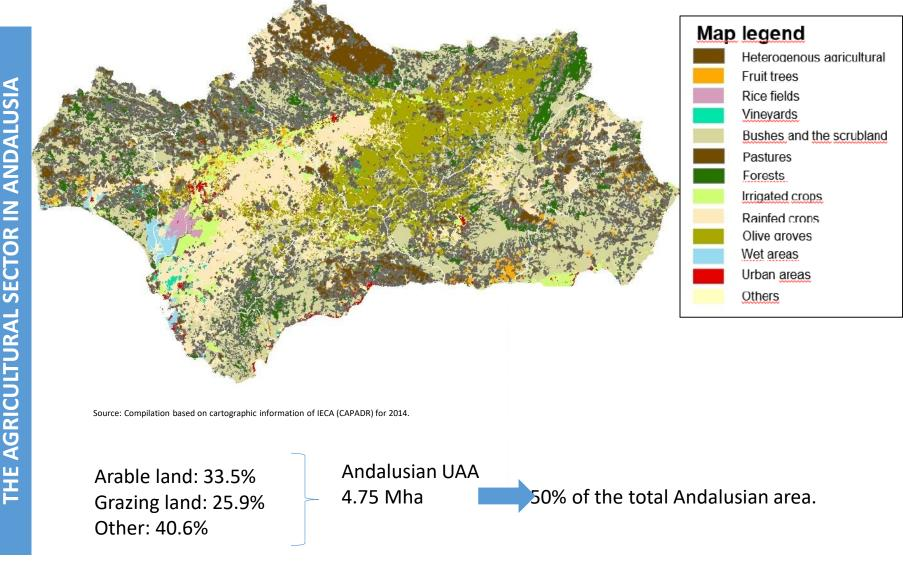


Agricultura activities are the main source of employment in half of Andalusian municipalities.

3

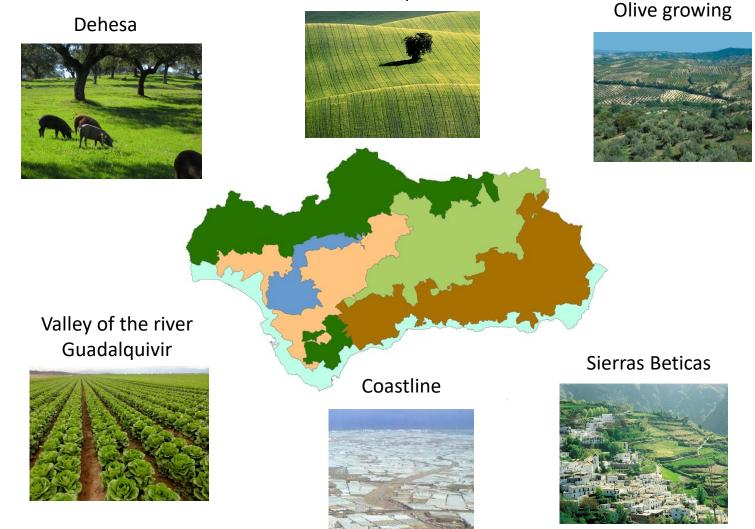


Distribution of cultivation areas



A very diverse agriculture that

Las Campiñas



ANDALUSIAN FARMING SYSTEMS

..... plays an important role in our landscapes

5

A very diverse agriculture: La Dehesa



A very diverse agriculture: Las Campiñas



A very diverse agriculture: Olive growing



A very diverse agriculture: Las Sierras Béticas



A very diverse agriculture: Coastline



A very diverse agriculture: Valley of the river Guadalquivir



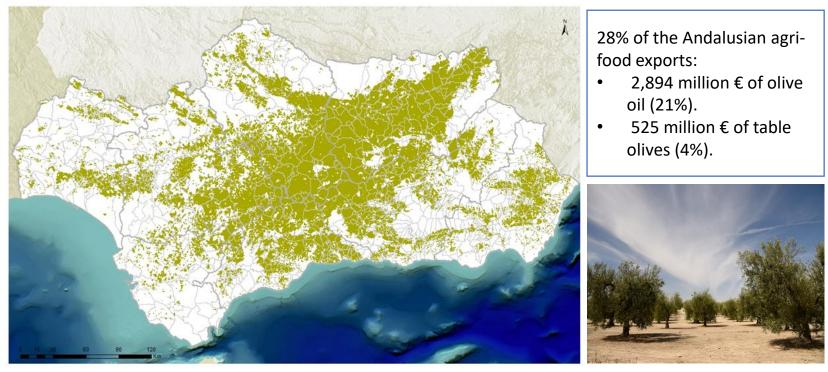


Olive growing

- 1.64 million hectares (560,000 hectares are irrigated).
- 4,299 M€ is the value of production in 2022 (Olive oil: 2,860 M€; Table olives: 394 M€; Olives processed in the industry: 1,045 M€).
- 27.2% of the Agricultural Production Value in Andalusia.
- Main activity for more than 300 municipalities and 250,000 families.

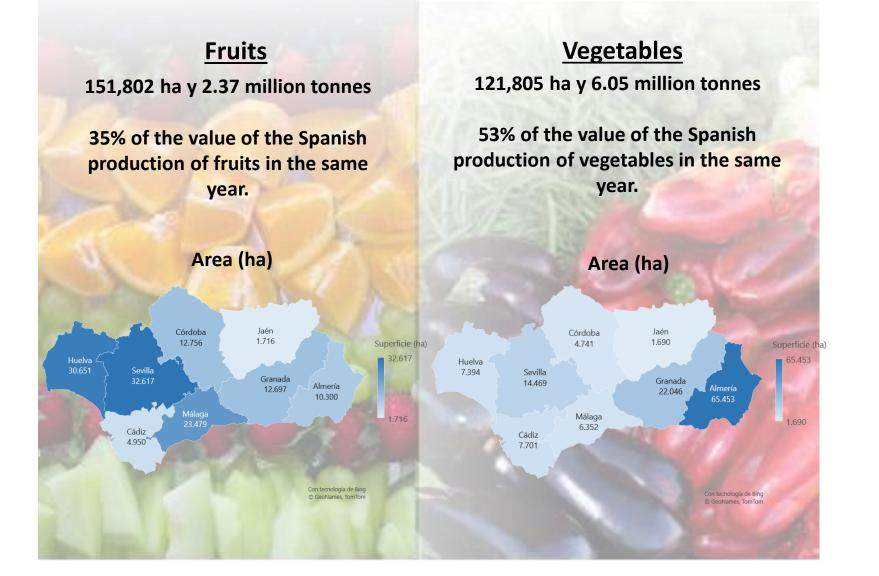
Agricultural season 2021/22







Fruits and vegetables



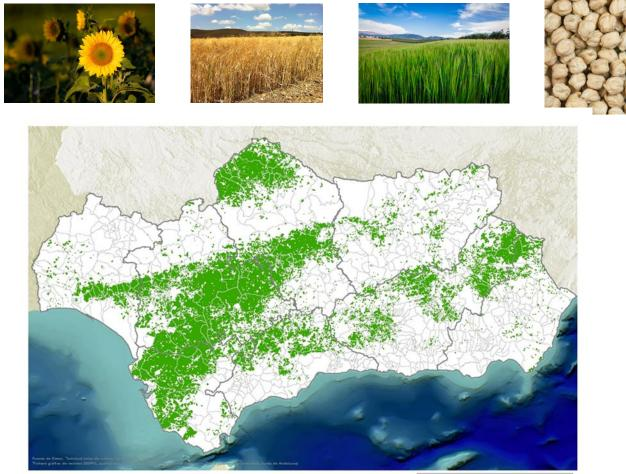
Source: CAPADR and MAPA.



Cereals, oilseeds and protein crops

887,585 hectares and 1.86 million tonnes in 2022. Cereals (not including rice) represented 64% of this surface, oilseeds: 29% and protein crops: 7%.

Wheat: 56% of the cultivated area of cereals.






Source: CAPADR.





Rice

12,695 hectares and 89,279 tonnes en 2022. The Andalusian area of rice represented about 23% of the Spanish area and 3.5% of UE27 area in which these crops are grown.



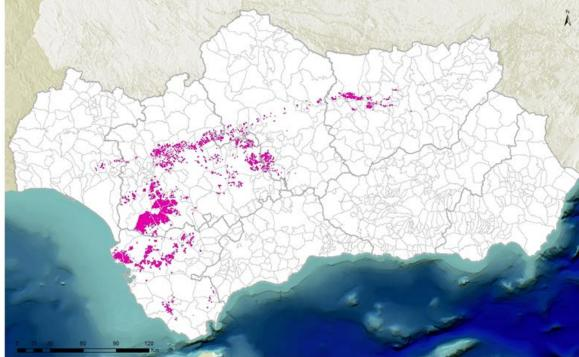


Cotton

51,808 hectares and 122.49 millon kg en 2022.

The Andalusian surface of cotton represented 100% of the national cotton surface, and 18% of EU27 cotton surface in 2022.







Organic Production

1.35 million hectares 47.9% of the Spanish organic farming area. <u>Main crops</u>: olive groves and cereals and pulses.





3,353 agroindustries.

5,421 organic livestock farms livestock farms. Main productive orientation: 7.7% of the Spanish organic

eef cattle (52%).



Source: CAPADR.



The importance of irrigation in Andalusia

18% of the cultivated area is irrigated.It generates 64% of the production of the agricultural sector.It provides 63% of the agricultural employment.







Fisheries in Andalusia

Main fish species

Prawns (16.3% of the value of the marketed production) and octopus (10.5%).

19,810 employees

Gross Value Added (GVA) of

Andalusian

- 161.66 M€ primary sector
 - Extractive fishing: 144.53 M€
 - Marine aquaculture: 20.12 M€

293.18 M€ processing sector and whole sale fishing trade.

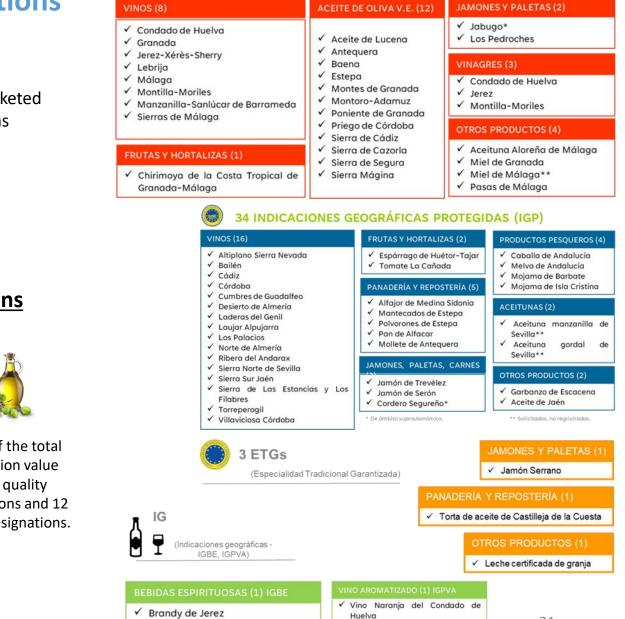
75% direct employment



The Agri-food sector in Andalusia



Leader at national level with 5,589 agri-food industries



30 DENOMINACIONES DE ORIGEN PROTEGIDAS (DOP)

Quality designations

The agri-food production marketed under quality designations



69 quality designations



28.9% of the total production value under quality designations and 26 quality designations.



40.3% of the total production value under quality designations and 12 quality designations.

0 R SE 0 Õ **AGRI-F** THE

JAMONES Y PALETAS (2)



Agri-food balance of trade in Andalusia

Exports 2022 14,227 M€

Most important products: Olive oil, fruits and vegetables.



7,522 M€ Most important products: Fats, animal or vegetable oils and fish and sea food.

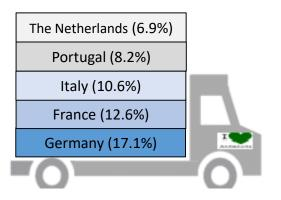
Imports 2022



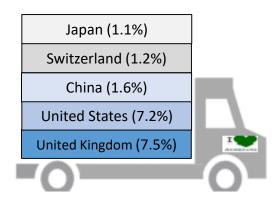
Main sectors	Trade balance (M€)
Fresh vegetables	3,653
Olive oil	1,701
Fresh fruits	2,050
Processed fruits and vegetables	670

UE27 is the main destination and supplier

Intra-community destinations



Extra-community destinations



The agrarian and fisheries sector in Andalusia

November 2023